



Gordon's School Music Department





Key Stage 3 - Curriculum Map

Key Words / Skills: MAD T SHIRT!

- Melody
- Articulation
- Dynamics
- Time/Tempo
- Structure
- Harmony and Tonality
- Instrumentation
- Rhythm
- Texture

Blues

music.

Performing and

improvising using the key features of Blues





Film Music Part 2 Performing famous film themes including Pirates of the Caribbean and Harry Potter.



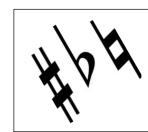
Film Music Part 1 Composing music for film chase scenes and horror films using Bandlab.



An exploration of the world of jazz by learning how to construct more complex chords.









Pop and Rock Harmony

Take sheet music from the internet and be able to create music from it by learning about



POP Music

Rhythmic features of hip hop are used to compose songs and write lyrics.



Minimalism

You will learn to play Time Lapse by Michael Nyman which demonstrates the key features of minimalist music.



Reggae

This topic is a favourite! Developing keyboard and band skills whilst learning about music from Jamaica!



Christmas Keyboards

protest.

Protest Songs

A chance to practise your keyboard skills whilst learning those Christmas favourites.

A cross-curricular project with Drama and

Art, looking at the use of the arts in





Theme and Variation

You will see we have lots of interesting topics

planned for your time here at school that will build

Learn how to develop your melodic ideas by using a variety of techniques



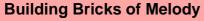
Samba!

Learn how to combine rhythms to make samba music suitable for a festival.



Year 8

on skills you have been taught in KS2. Now let's begin your music journey at Gordon's......

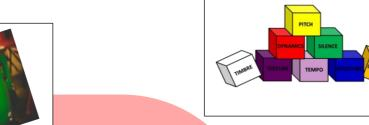


Welcome to Music!

You will develop your ability to pitch notes, compose, play and sing melodies and how to describe them.

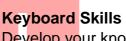
Building Bricks of Rhythm

You will begin to develop your awareness of a regular pulse. You will learn to use rhythm grids in music.



Pachelbel's Canon

A topic based around chord patterns with a historical twist.



Develop your knowledge of the Keyboard. Learning how to navigate their way around the keyboard and understanding the functions







